

SE.LVMSG

COMPLY WITH IEC 61439-1 and IEC 61439-2 Smart solution for power system



CATALOGUE



GENERAL

Electricity is just like air

As we have witnessed in the recent power outages in the US and Canada, the importance of stable power supply continues to increase. Even a few seconds of power outage can lead to a great deal of damage in life and properties, cutting off the information network and paralyzing the entire economic system.

Therefore, electricity in modern society does the role of what air does in our daily lives.

SEAE creates the future

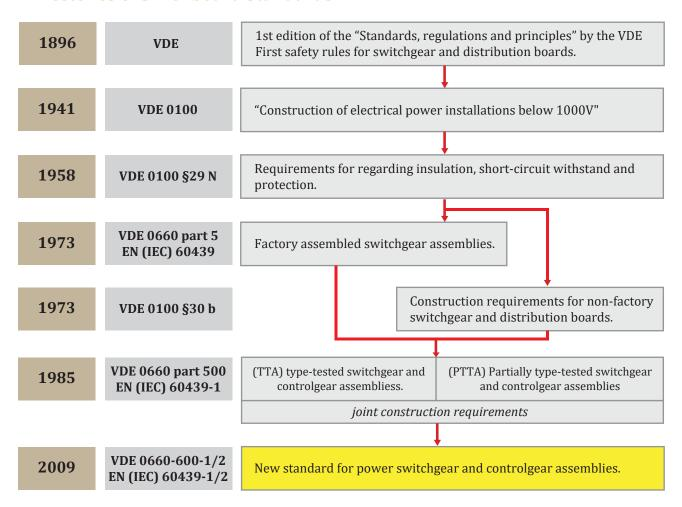
In an effort to help efficiently control and utilize electricity, SEAE has been undertaking a variety of R&D efforts to contribute to the nation's economy and even to the development of the bio industry. Under the motto of creating a happy and safe future for the mankind, SEAE continues to invest in the development of technologies applicable in the production of reliable products as well as in the searching for human resources that will help realize the vision.

SE.LV switchgear is designed and produced to construct high quality power system. With high performance and high quality that complied with IEC 61439-1&2, it can be applied to many kinds of industrial fields:

- Manufacturing industry
- Small size power plant
- Airport and railway
- Water and wastewater
- Commercial and residential
- Hospitals, hotal, resort and shopping



Milestones of Swichboard Standards



Routine Verification

Routine Verification	Visual inspection	Tests
1. Degree of protection of enclosures	0	
2. Clearances	0	If D < value (14mm): impulse withstand test If D < 1,5 times value (21mm): measurement
3. Creepage distances	0	or measurement if visual inspection not applicable
Protection against electric shock and integrity of protective circuits	00	Random verification of tightness of the connectionsof protective circuit
5. Incorporation of built-in components	0	
6. Internal electrical circuits and connections		Or Random verification of tightness
7. Terminals for external conductors		Number, type and identification of terminals
8. Mechanical operation	0	Effectiveness of mechanical actuating elements locks and interlocks, including those associated with removable parts
9. Dielectric properties		Power-frequency dielectric test (if > 250A) or verification of insulating resistance (if < 250A)
10. Wiring, operational performance and function	0	Verification of completeness of information & markings,inspection of wiring and Function test where relevant

Concept of IEC61439



Design Verification (Construction)

Test	Chapter		Test item	Ver	Verification options			
	- · I			Testing	Derivation	Assessment		
	Strength of materials and parts				_			
		10.2.2	Resistance to corrosion	Yes	No	No		
	10.2	10.2.3	Properties of insulating materials	Yes	No	-		
		10.2.4	Resistance to ultra- violet (UV) radiation	Yes	No	Yes		
		10.2.5	Lifting	Yes	No	No		
		10.2.6	Mechanical impact	Yes	No	No		
ion		10.2.7	Marking	Yes	No	No		
Construction	10.3	Degree o	of protection of ASSEMBLIES	Yes	No	Yes		
Cons	10.4	Clearanc	ees and creepage distances	Yes	No	No		
•	105	Short-cii	rcuit withstand strength of the protective circuit					
	10.5	10.5.2	Effective continuity between the exposed conductive parts of the assembly and the protective circuit	Yes	No	No		
		10.5.3		Yes	Yes	No		
	10.6	Incorpor	ration of switching devices and components	No	No	Yes		
	10.7	Internal	electrical circuits and connections	No	No	Yes		
	10.8	Termina	ls for external conductors	No	No	Yes		
		Dielectr	ric properties					
	10.9	10.9.2	Power-frequency withstand voltage	Yes	No	No		
nce		10.9.3	Impulse withstand voltage	Yes	No	Yes		
Performance	10.10	Verificat	ion of temperature rise	Yes	Yes	Yes		
Perf	10.11	Short- ci	rcuit withstand strength	Yes	Yes	No		
	10.12	Electron	nagnetic compatibility	Yes	No	Yes		
	10.13	Mechani	cal operation	Yes	No	No		



What are the forms?

The forms are metal partitions or molded material, removable by using tools or keys, which ensure the protection of operators against direct contact with power conductors when working on low voltage switchboards.

They also protect internal elements of the switchboard against external aggressions (dust, pests, water ...).

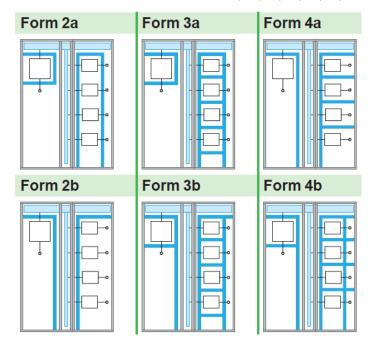
These forms are graduated from 1 to 4, with indices "a" or "b". Their use contributes to the level of service continuity required by the user.

Forms have a cumulative effect (a higher form integrates the characteristics of the forms that precede it).

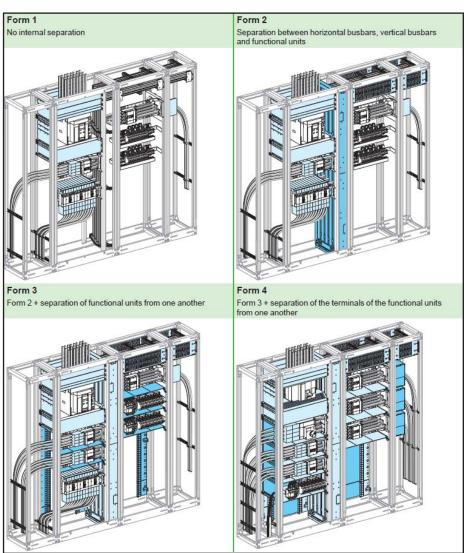
The choice of a form is the subject to an agreement between the manufacturer and the user.

The electrical panel must comply with the degree of protection IP 2X, according to standard IEC $61439-1\ \&\ 2$.

SE.LVMSW offers solutions for forms 1, 2a, 2b, 3a, 3b, 4a, 4b







FORM AND IP

	1 st numeral				П		2 nd numeral		
	Protection of pers	ons	Protection against objects	ingress of solid	П		Protection against	ing	ress of water
1	Protected against access with back of hand	Ø50 mm	Protection against solid foreign objects larger than 50 mm	Ø50 mm	•	1	Protected against vertically dripping water (condensation)	Dd381966.eps	
2	Protected against access with a finger	Ø12 mm	Protection against solid foreign objects larger than 12.5 mm	Ø12,5 mm		2	Protected against dripping water up to 15° from vertical	Dd381967.eps	150
3	Protected against access with a tool	Ø2,5 mm	Protection against solid foreign objects larger than 2.5 mm	Ø2,5 mm		3	Protected against spraying water up to 60° from vertical	Dd381968.eps	600
4	Protected against access with a wire	Ø1 mm	Protection against solid foreign objects larger than 1 mm	ser consection		4	Protected against splashing water from all directions	Dd381969.eps	
5	Protected against access with a wire	Ø1 mm	Protected against dust (dust protected)	Ddds1984 aps		5	Protected against water jets from all directions	Dd381970.eps	**
6	Protected against access with a wire	Ø1 mm	Dust tight	Duds 1985 eps		6	Protected against powerful water jets from all directions	Dd381971.eps	***
						7	Protected against the effects of temporary immersion in water	Dd381972.eps	
						8	Protected against the effects of continuous immersion in water	Dd381973.eps	



Protected against close-range high pressure, high temperature spray downs

Certificate and Partnership





- CERTIFICATE -

Chứng nhận sản phẩm This is to certify that the product

Tủ điện đóng cắt và tủ điều khiến hạ thế

Kiếu loại: Theo phụ lục kèm theo quyết định số 05236-QPV/QD-CNSPHC ngày 18/12/2018 Types: According to appendix attached to decision no. 05236-QPV/QD-CNSPHC dated 18/12/2018

Nhân hiệu/ Trademark: SEAE

Cua/ of

CÔNG TY TNHH THƯƠNG MẠI ĐIỆN ĐÔNG NAM Á

SOUTHEAST ASIA ELECTRICAL TRADING COMPANY LIMITED

Try sở chính: 115/9A âp 1, xã Xuân Thời Sơn, huyện Hốc Môn, thành phố Hồ Chí Minh
Head affice: 115/9A làmhet 1, Xuan Thời Sơn Commune, Học Môn District, Họ Chi Minh
Văn phóng: 196/1/15 Gong Hòa, phướng 12, quân Tân Binh, thành phố Hồ Chí Minh
Office: 196/1/15 Gong Hòa Street, Ward 12, Tan Binh District, Họ Chí Minh Chy
Puyc sản xuất tại nhà máy: D11/54C Quách Điều, ấp 4, xã Vinh Lộc A, huyện Binh Chánh,
thành phố Hồ Chí Minh
lei In Jactory: D11/54C Quách Dieu, Hamilet 4, Vinh Loc A Commune, Binh Chanh District, Ho Chí Minh City

Phù hợp với tiêu chuẩn kỹ thuật quốc gia/ conforms to the technical regulation

TCVN 7994-1:2009 (IEC 60439-1: 2004)

ợc phép sử dụng Dấu phù hợp tiêu chuẩn chất lượng/ and can bear the quality standard Confe

Phương thức chứng nhận/ Certification mode: Phương thức 5/Method 5 (Thông tư số 28/2012/TT-BKHCN ngày 12/12/2012 của Bộ Khoa học và Công nghệ/ Circular No. 28/2012/TT-BKHCN dated 12/12/2012 of the Ministry of Science and Technology

Ngày ban hành/ Date issued: 18/12/2018 Hiệu lực đến/ Valid to: 17/12/2021

Tổ chức chứng nhận Vinacontrol Vinacontrol Certification Body

Chủ tịch Hội đồng Chứng nhận The Chairman of the Certification Board







CERTIFICATE

VIETNAM CERTIFICATION CENTRE (QUACERT)

SOUTHEAST ASIA ELECTRICAL TRADING JOINT STOCK COMPANY

Head office: 115/9A Hamlet 1, Xuan Thoi Son Commune, Hoc Mon District, Ho Chi Minh City, Viet Nam; Representative Office: 196/1/15 Cong Hoa Street, Ward 12, Tan Binh District, Ho Chi Minh City, Viet Na Factory: D11/54C Quach Dieu Street, Hamlet 4, Vinh Loc A Commune, Binh Chanh District, Ho Chi Minh City, Viet Nam

has been assessed and found to conform with the requirement of the following standard

TCVN ISO 9001:2015 / ISO 9001:2015

Manufacture, Trade and Installation of Electrical Panels Low Voltage and up to 36 kV; Manufacture and Installation Cable Ladder and Cable Tray

HT 4487,20,19

The validity of this Certificate: from to 25 September 2020 to 24 September 2023



Certificate of Registration Consumer Choice Brend Index (CCBI)



SouthEast Asia Electrical trading Co., Rul 159A, Xuan Thoi Son ward, Hoc Mon dist, Ho Chi Mini

THÀNH Hột Ph.D NGUYEN VAN VIEN

Ph.D NGUYEN PHUC NGHIEP











Certificate and Partnership

Authorized License Certificate

Awarded to

SOUTHEAST ASIA ELECTRICAL TRADING JOINT STOCK COMPANY

196/1/15 Cong Hoa Street, ward 12, Tan Binh district, Ho Chi Minh City, Vi

LS ELECTRIC Co., Ltd. confirms that

Southeast Asia Electrical Trading Joint Stock Company is authorized to manufact assemble, test and sell as follow;

Susol LV Switchgear - MDB (Form 4B)

For upto 5000A(2000/2500/3200/4000/5000A), 100kA/1sec, 65kA/3sec

- ACB (Metasol) Panel 7 Species
- MCCB (Susol/Metasol) Panel 14 Species
- Junction Panel



Kwak Soo Hyuk Southern East Asia Sales Director LS ELECTRIC Co., Ltd.



DNV·GL

KEMA TYPE TEST CERTIFICATE OF COMPLETE TYPE TESTS

Object 5051-16 Low-voltage switchgear and controlgear assembly

MSB-4000A Serial No. TYPE TEST 2015-08

Rated voltage Rated short-time withstand current Rated current

Rated frequency Manufacturer

SOUTHEAST ASIA ELECTRICAL TRADING COMPANY LIMITED, 115/9A Hamlet 1, Xuan Thoi Son Commune, Hoc Mon District, Ho Chi Minh City,

SOUTHEAST ASIA ELECTRICAL TRADING COMPANY LIMITED,

115/9A Hamlet 1, Xuan Thoi Son Commune, Hoc Mon District, Ho Chi Minh City,

Tested by

Client

KEMA Laboratories Prague, Zkušebnictví, a.s., Podnikatelská 547, Prague 9, the Czech Republic

Date of tests 14 April to 27 April 2016

The object, constructed in accordance with the description, drawings and photographs incorporated in this Certificate has been subjected to the series of proving tests in accordance with

IEC 61439-2:2011, IEC 61439-1:2011

The results are shown in the record of proving tests and the oscillograms attached hereto. The values obtained and the general performance are considered to comply with the above standard(s) and to justify the ratings assigned by the manufacturer as listed on page 7.

This Certificate applies only to the object tested. The responsibility for conformity of any object having the same type references as that tested rests with the Manufacturer.

as declared by the manufacturer

KEMA

This Certificate consists of 201 pages in total.

Operational Manager

Laboratories Prague, 25 August 2016

icate is permitted without written permission from DNV GL. Electronic copies as PDF or scan of this for information only". The sealed and bound version of the Certificate is the only valid version.







Certificate No. 22152

ASTA Certificate

of Verification Tests

Apparatus:

2500 A, 690 V / 1000 V / 12 kV (*Un=Ue* / *Ui* / *Uimp*), 50/60 Hz, IP 43, Form 4b, Power Switchgear and Controlgear Assembly (PSC-Assembly) incorporating a three phase & neutral horizontal and protective conductor, and one 2500 A

Designation: Susol LV Switchgear-MDB

LSIS Co. Ltd., 68, Wolmyeong-ro #201, Heungdeok-gu, Cheongju-si, Chungcheongbuk-do, 361-720, Korea Manufacturer:

Power Testing & Technology Institute (PT&T), LSIS Co., Ltd. 68, Wolmyeong-ro #201, Heung deok-gu, Cheongju-si, Chungcheongbuk-do, 28437, Korea Tested By:

Date(s) of tests: 22nd June to 14th November 2018

The apparatus, constructed in accordance with the description, drawings and photographs incorporated in this certificate has been subjected to the series of proving tests in accordance with

IEC 61439-2: Edition 2.0 2011-08

Verifications with reference to the tests listed in Annex D of IEC 61439-1 Edition 2.0 2011-08:

- Strength of material and parts
 Degree of protection of enclosures
- Clearances

- Creanances
 Protection against electric shock and integrity of protective circuits
 No verification by testing required

Dielectric properties

10: Temperature-rise limits
11: Short-circuit withstand strength

12: Electromagnetic compatibility (EMC)
13: Mechanical operation

For ratings assigned by the manufacturer and proven by test see pages 1 to 3

The results are shown in the record of Proving Tests attached hereto. The values obtained and the general performance is considered to comply with the above Standard(s) and to justify the ratings assigned by the manufacturer as stated on the ratings page(s). This Certificate applies only to the apparatus tested. Responsibility for conformity of any apparatus having the same or other designations rests with the Manufacturer.

This Certificate comprises this front sheet, 3 ratings pages, plus 56 other pages as detailed on page 4 and 5.

Only integral reproductions of this whole certificate or reproductions of this page accompanied by any ratings pages are permitted.

Issued by Intertek, Centre Court, Meridian Business park, Leicester, LE19

1WD, England. Contact: asta@intertek.com Tel: +44 (0)116 263 0330.



Certificate No. 22151

ASTA Certificate

of Verification Tests

Certificate No. 22153

ASTA Certificate



Certificate No. 22154

ASTA Certificate

of Verification Tests

to 17th August 2018

IEC 61439-2: Edition 2.0 2011-08 to the tests listed in Annex D of IEC 61439-1 Edition 2.0 2011-08:

Only integral reproductions of this whole certificate or reproductions or una page accompanied by any ratings pages are permitted. Issued by Internet, Centre Court, Meridam Business park, Leicester, LE19 1WD, England.




of Verification Tests

20u n. + 4 h + 7 hour flower and Controlpair Assembly (PSC-Assembly) incorporate Proven Selectings and Controlpair Assembly (PSC-Assembly) incorporate 2000 A incoming ACB and three outgoing functional units comprising: ACB 6000 and 1250A MCCB 1600A MCCB 1600A Sunct LV Selectings AVDB SUS Co. Ltd., 64 Winterport (RZD1, Heungdeck-gs, Cheonglu-si, Chungdheongbuk-do, 381-720, Korea

Chungoneongoux-do, 361-720, Acres Power Testing & Technology Institute (PT&T), LSIS Co., Ltd. 68, Wolmyeong-ro #201, Heung deok-gu, Cheonglu-si, Chungcheong 28437, Korea Osth May to 17th August 2018

d in accordance with the description, drawings and photographs incor subjected to the series of proving tests in accordance with

IEC 61439-2: Edition 2.0 2011-08 ince to the tests listed in Annex D of IEC 61439-1 Edition 2.0 2011-08:



unungcneongbus-do, 361-720, Korea Power Testing & Technology Institute (PT&T), LBIS Co., Ltd. dd, Widinyson; o 201, Neura deok-gu, Cheongli-é, Chungcheongbus-do, 29437, Korea OIII - June 10 TP. August 2018

coompanied by any ratings pages are permitted. by Intertak, Centre Court, Merdian Business park, Leicester, LE19 England, Contact: asta@intertak.com Tei: +44 (0)116 263 0330.



Modular designation



 $MSB\ system\ included\ many\ modular\ connected\ together.\ SEAE\ designed\ the\ cubicle\ in\ standard$

Main incoming feed (or buscouple feede		TS feeder oming feeder)	Outgoing fe	eder	Outgoing feeder	
Optional	C	Optional	Optiona	ıl	Op	otional
ACB fix ACB drawout MCCB fix MCCB drawout	ACE MCC	ACB fix ACB drawout ACB drawout MCCB fix MCCB drawout MCCB drawout MCCB drawout			ACB fix ACB drawout MCCB fix MCCB drawout	
	AR ZONE	The state of the s			P. M. Bullet	The state of the s
				1		

Busbar zone feeder



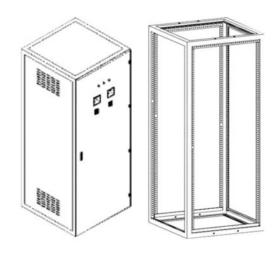
Frame and enclosure

MODULAR DESIGNATION

Frame is designed in modular system. Each frame are functioned and standardized. All the compartments are standardized the high and the width.

The combination of the standard frame and compartment with fulfill every equipment. For future easy connection.





- The fram and support are punched by CNC with the grid hole 25mm for individual installation.
- Flexible door system for all requirements
- Door opening angle up to 180°
- Door lock to prevent opening door unintetionally
- Angled Louver for ventilation

CONSTRUCTION

H (mm)	W (mm)	D (mm)
2080	400-500-600 700-800-900 1000-1200	600-800-1000 1200-1400-1600 600-800-1000
2380	400-500-600 700-800-900 1000-1200	1200-1400-1600

Surface treatment and finishing:

- Surface treatment by seven steps.
- Epoxy powder coating.

Material:

Frame & Enclosure are fabricated from sheet steel in following thickness

Frame: 2.5mmEnclosure: 2.0mm

■ Enternal separator: 1.5mm.

Degree of protection:

IP30, IP40, IP42: VentilatedIP40, IP54: Unventilated

The standardized design is easy to change to achieve IP for the operating environment

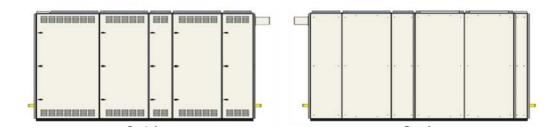
IP31

Front P-Cover
Rear Cover
Upper ventilation and
Front/Rear Ventilation slot are applied.
(A live part is not exposed.)
Upper Ventilation top cover is changed.



IP43

Louver manufactured Door Louver rear 1mm mesh is applied. Poly, Urethane, Gasket are applied. MDB's exclusive Hinge and Locker are applied. Upper Ventilation top cover is changed.



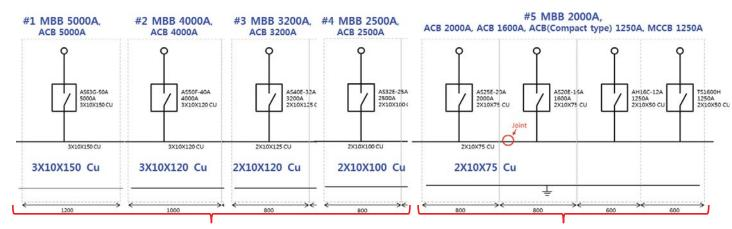
IP54

In IP43 Door, Louver is removed and IP54 Filter cover is applied. Assembling structure and Gasket structure are same with IP43. Upper Ventilation is removed Upper Ventilation top cover is changed.





All panels have the same structure and are compatible

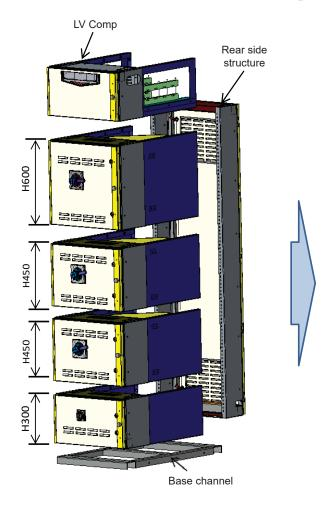


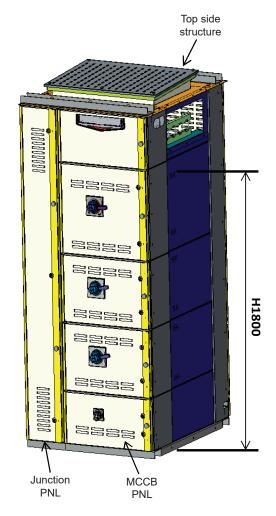
MBB: 100kA/1sec, 85kA/1sec, 65kA/3sec

MBB: 85kA/1sec, 65kA/3sec



The MCCB easy install and freely compatible with each other within 1800mm height

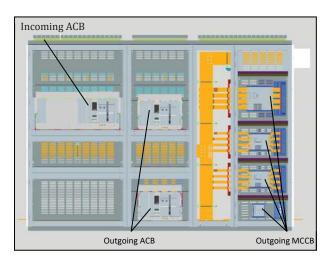


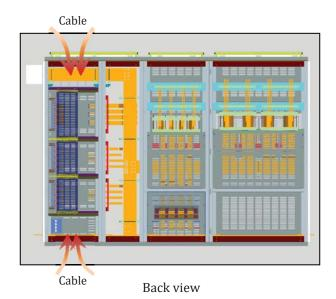






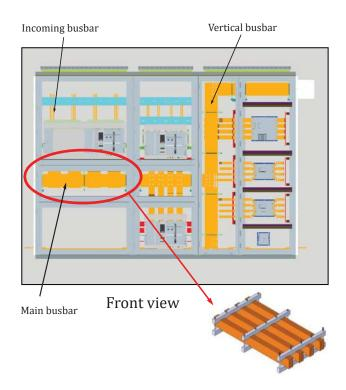
Main Busbars are located in the middle and top section. These make you easy to place two ACB and easy to install MCCB/MCB

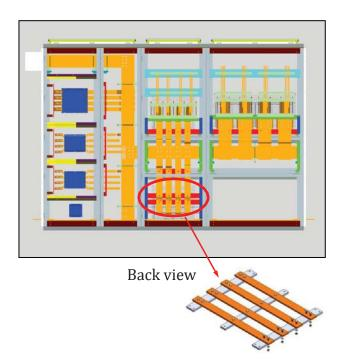




Front view

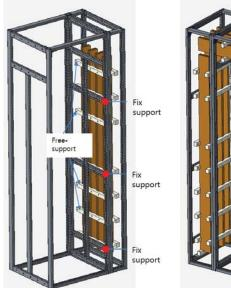
All busbars are firmly fixed. The busbar is fixed using the clamping method and fixed structure between phases. This method is easy to assemble

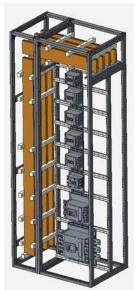




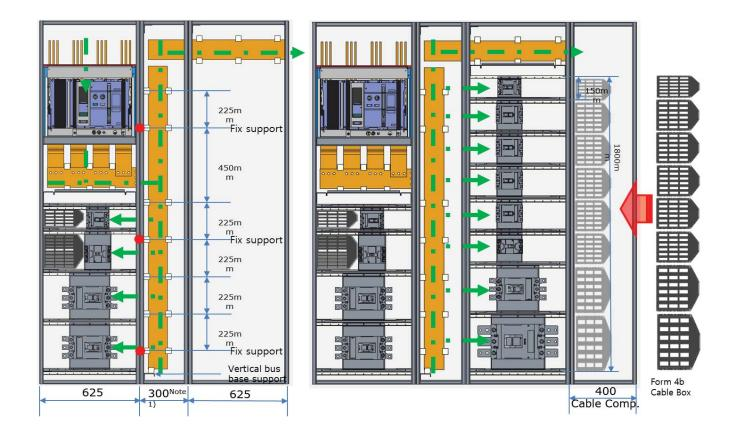
EASY TO INSTALL BUSBAR AND EXTENTION ON LEFT OR RIGHT

- 1. Vertical Busbar Section W175/300mm But, Main/Feeder Section's Width is 625mm
- 2. By designing horizontal/vertical Clamp in the same shape, the level of difficulty in assembling is low and the expandability is high.
- 3. Busbar fixing method is similar, but support, which is applied to fix, is not an exclusive product. By applying Fibon Clamp, it has advantages that parts can be supplied easily and manufactured & used well according to the situation.
- 4. By designing assembly structure and fixed structure ease of assembly and quality have increased.





Both Left and Right sides of the Vertical Busbar can be shared

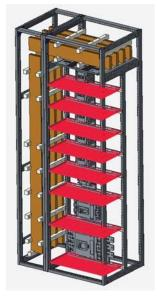




The partitions are easily removable to achieve the forms 1,2,3,4









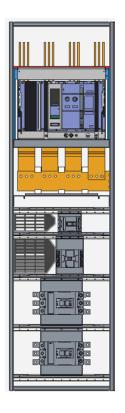
Form 4


1 01111 1

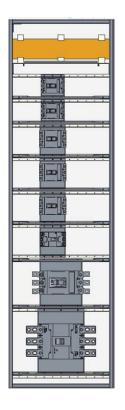
Form 2

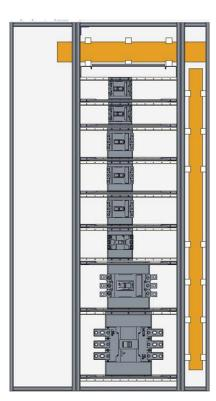
Form 3

Modules are designed independently, so it is easy to disassemble, assemble and expand in the future





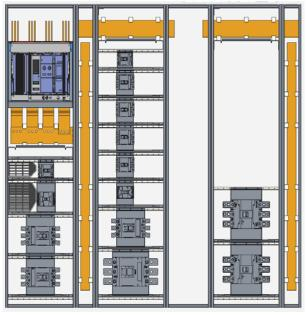





Access type (Front, rear, side available)

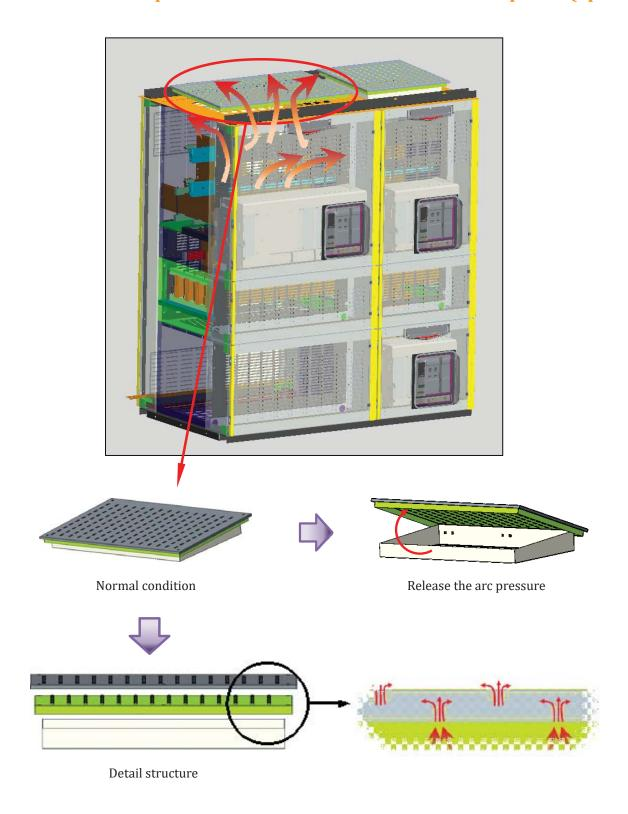


Maximum store, save money





In special cases, the specially designed arc release cover has an advantageous structure heat dissipation. we do not need a fan for heat dissipation (optional)



Type of panel

SE.LVMSG-H TYPE

Authorized by LS Electric



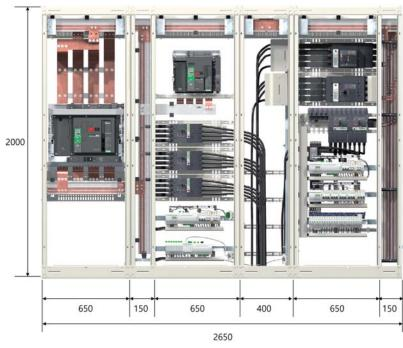
Desciption		SE.LVMSG-H TYPE				
		ACB	MCCB			
Rated operating voltage		690V	440V			
Rated Frequency		50/60Hz	50/60Hz			
BUSBAR	Main	2000, 2500, 3200, 4000, 5000				
(Rated Current)	Vertical	1800, 2000, 2500, 3200, 4000, 5000				
Rated short time withstand current		Up to 100 kA/1sec , 65kA/3sec				
Rated insulated voltage		1000V	750V			
Rated impulse withstand voltage		12kV	8kV			
Standard		IEC 61439-1 & 2				
Form of Internal separation		Up to Form 4b				
Degree of protection		Up to IP43				





SE.LVMSG-M TYPE

Authorized by Schneider Electric



Desciption		SE.LVMSG-M TYPE				
		ACB	MCCB			
Rated operating voltage		690V	440V			
Rated Frequency		50/60Hz	50/60Hz			
BUSBAR	Main	2000, 2500,	3200, 4000			
(Rated Current)	Vertical	1800, 2000, 2500, 3200, 4000				
Rated short time withstand current		Up to 85 kA/1sec				
Rated insulated voltage		1000V	750V			
Rated impulse withstand voltage		12kV	8kV			
Standard		IEC 61439-1 & 2				
Form of Internal separation		Up to Form 4b				
Degree of protection		Up to IP43				

Type of panel

SE.LVMSG-L TYPE

Manufactured by SEAE







Desciption		SE.LVMSG-L TYPE			
		ACB	MCCB		
Rated operating voltage		690V	440V		
Rated Frequency		50/60Hz	50/60Hz		
BUSBAR	Main	2000, 2500, 3200, 4000			
(Rated Current)	Vertical	1800, 2000, 2500, 3200, 4000			
Rated short time withstand current		Up to 65 kA/1sec			
Rated insulated voltage		1000V	750V		
Rated impulse withstand voltage		12kV	8kV		
Standard		IEC 61439-1 & 2			
Form of Internal separation		Up to Form 4b			
Degree of protection		Up to IP54			





Viet Nam

Head Office: 196/1/15 Cong Hoa Street, Ward 12, Tan Binh District, HCMC

Factory: D11/54C Quach Dieu Street - Hamlet 4 - Vinh Loc A Commune - Binh Chanh District - HCMC

Factory: Lot 49G, Quang Minh Industrial Zone, Me Linh District, Hanoi City

Cambodia

Business address: #9E1Z, Road No 217-Sangkat Phsa Thmery 2, Khan Doun Penh, Phnom Penh, Cambodia

Factory: Warehouse #80G, Phum III, SK Chroy Changva, Khan Chroy Changva, Phnom Penh

